

Survey of Inorganic Fluoride in China

The Third Edition

Dec. 2017

Researched & Prepared by:

Kcomber Inc. Copyright by Kcomber Inc. Any publication, distribution or copying of the content in this report is prohibited.



Contents

Executive summary	1
Methodology	2
1 Brief introduction to inorganic fluoride	4
2 Production and market situation of major products	5
2.1 Anhydrous hydrogen fluoride (AHF)	5
2.2 Aluminum fluoride	.12
2.3 Cryolite	.18
2.4 Lithium hexafluorophosphate	.22
2.5 Others	.26
3 Development trend	.29

LIST OF TABLES

Table 2.1-1 Capacity and output of major AHF producers in China, 2016 Table 2.1-2 Capacity and output of major electronic grade hydrogen fluoride producers in China, 2016 Table 2.1-3 Imports and exports of AHF in China, 2011–2016 Table 2.1-4 China's exports of AHF by destination, 2016 Table 2.2-1 Capacity and output of major aluminum fluoride producers in China, 2016 Table 2.2-2 Imports and exports of China's aluminum fluoride, 2011-2016 Table 2.2-3 China's exports of aluminum fluoride by destination, 2016 Table 2.3-1 Capacity and output of major cryolite producers in China, 2016 Table 2.3-2 Imports and exports of cryolite in China, 2011–2016 Table 2.4-1 Capacity and output of major lithium hexafluorophosphate producers in China, 2016 Table 2.4-2 China's imports and exports of lithium hexafluorophosphate, 2015–2016 Table 2.5-1 Capacity and output of major potassium fluoride producers in China, 2016 Table 2.5-2 Imports and exports of China's sodium fluoride, 2011–2016 Table 3-1 Forecast on demand for inorganic fluoride products in China, 2017–2021 LIST OF FIGURES Figure 2.1-1 Capacity and output of AHF in China, 2011–2016

Figure 2.1-2 Capacity and output of electronic grade hydrogen fluoride in China, 2011–2016

Figure 2.1-3 China's imports and exports of AHF, 2011–2016

Figure 2.1-4 Top 5 export destinations of China's AHF by volume, 2016

Figure 2.1-5 Apparent consumption of AHF in China, 2011–2016

Figure 2.1-6 Monthly ex-works price of 99.95% AHF in China, Jan. 2013–Oct. 2017

Figure 2.2-1 Capacity and output of aluminum fluoride in China, 2011–2016

Figure 2.2-2 China's exports of aluminum fluoride, 2011–2016

Figure 2.2-3 Top 5 export destinations of China's aluminum fluoride by volume, 2016

Figure 2.2-4 Apparent consumption of aluminum fluoride in China, 2011–2016

Figure 2.2-5 Monthly ex-works price of aluminum fluoride in China, Jan. 2013-Oct. 2017

Figure 2.3-1 Capacity and output of cryolite in China, 2011–2016

Figure 2.3-2 Imports and exports of China's cryolite, 2011–2016



Figure 2.3-3 Apparent consumption of cryolite in China, 2011–2016 Figure 2.3-4 Monthly ex-works price of cryolite (CH-1) in China, Jan. 2014–Oct. 2017 Figure 2.4-1 Capacity and output of lithium hexafluorophosphate in China, 2011–2016 Figure 2.4-2 Apparent consumption of lithium hexafluorophosphate in China, 2015–2016 Figure 2.4-3 Monthly ex-works price of lithium hexafluorophosphate in China, Jan. 2016–Sept. 2017



This report is a value analysis of the inorganic fluoride industry in China, which covers the production, price, imports & exports, consumption of main inorganic fluoride products. Besides, a future forecast on the development trend for these products will be analysed in this report.

The key points of this report are listed as below:

- Production of inorganic fluoride in China
- Analysis on imports and exports of main inorganic fluoride products in China
- Consumption of inorganic fluoride in China
- Future forecast on development trend for inorganic fluoride in China



The report is drafted by diverse methods as follows:

1) Desk research

The sources of desk research are various, including published magazines, journals, government statistics, industrial statistics, customs statistics, association seminars as well as information from the Internet. A lot of work is done on the compilation and analysis of the obtained information. Where necessary, checks are made with all kinds of suppliers regarding market information such as key producers, key end-users, production, consumption, export, demand and so on.

2) Telephone interviews

CCM International has carried out extensive telephone interviews in order to track the actual market situation of the inorganic fluoride industry in China.

Interviewees cover:

- Major producers of inorganic fluoride
- Major producers of semi-finished products
- Major producers of finished products
- Major traders
- Associations
- 3) Network search

CCM employs a network to contact industry participants by using B2B website and software.

4) Data processing and presentation

The data collected and compiled is variously sourced from:

- CCM's database
- Published articles from periodicals, magazines, journals and third party databases
- Statistics from governments and international institutes

- Telephone interviews with domestic producers, joint ventures, service suppliers and government agencies

- Third-party data providers
- Customs statistics
- Comments from industrial experts



- Information from the Internet

The data is combined and cross-checked to ensure that this report is as accurate and methodologically sound as possible. Throughout the process, a series of discussions are held within CCM to systematically analyse the data and draw appropriate conclusions.



3. Executive summary

Fluorine chemical industry has been one of the fastest developing and most promising chemical industries in China. China has become one of the largest countries of fluorine chemical production and consumption. At present, great progress has been made in the research and development of inorganic fluoride in China. Inorganic fluoride has been widely used in chemical, mechanical, optical instrument, electronic and medical fields and has become an important chemical product in the national economy.

As the largest producer of anhydrous hydrogen fluoride (AHF) in the world, China witnessed rapid development of AHF in the past five year. But the large expansion of AHF capacity has led to the current overcapacity. In 2016, there were more than XXX AHF manufacturers in China, and the domestic capacity and output of AHF reached XXX t/a and XXX tonnes respectively. In addition, China's electronic grade hydrogen fluoride has also developed rapidly. There are about XXX producers of electronic grade hydrogen fluoride in China, and the domestic capacity and output of electronic grade hydrogen fluoride reached XXX t/a and XXX tonnes respectively.

China is also the largest producer of aluminum fluoride and cryolite in the world. In 2016, the domestic capacity of aluminum fluoride and cryolite were XXX t/a and XXX t/a respectively. At present, both aluminum fluoride and cryolite industries suffer from overcapacity. Meanwhile, production of lithium hexafluorophosphate developed fast in the past five years and its capacity reached XXX t/a in 2016. It's expected that the growth momentum will continue with the rapid development of new energy vehicles. The capacity of potassium fluoride was XXX t/a, and that of sodium fluoride was over XXX t/a in the same year.



4. What's in this report?

Note: Key data/information in this sample page is hidden, while in the report it is not.

•••

2 Production and market situation of major products

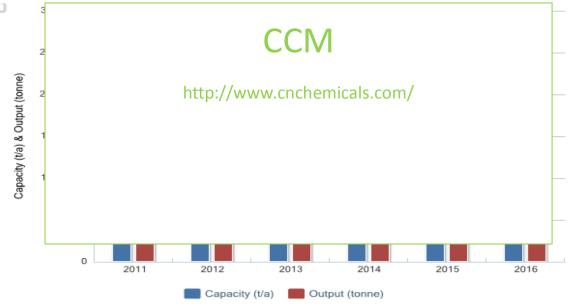
2.1 Anhydrous hydrogen fluoride (AHF)

- Production of AHF in China

As the basic fluorine chemical product, AHF is mainly used to produce refrigerants, fluor resins, fluor rubbers, intermediates and fine chemicals, etc., which takes up the biggest output among all kinds of inorganic fluoride products.

...

Figure 2.1-1 Capacity and output of AHF in China, 2011–2016



Source: CCM

In 2016, there were more than XXX AHF producers in China. Among them, XXX producers had a capacity of equal to or more than XXX t/a. In 2016, the total capacity and output of the top XXX AHF producers were XXX t/a and XXX tonnes respectively, which accounted for XXX% and XXX% of the total in AHF industry. And the average operating rate of the top XXX AHF producers was XXX%, which was higher than that of the other AHF producers. Most of the top producers can better consume their own production of AHF due to their wide product range.



Table 2.1-1 Capacity and output of major AHF producers in China, 2016							
No.	Producer	Capacity (t/a)	Output (tone)	Operating rate			
1	XXX	XXX	XXX	XXX			
2	XXX	XXX	XXX	XXX			
3	XXX	XXX	XXX	XXX			
4	XXX	XXX	XXX	XXX			
Others							
	Total						

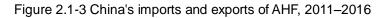
Table 2.1-1 Capacity and output of major AHF producers in China, 2016

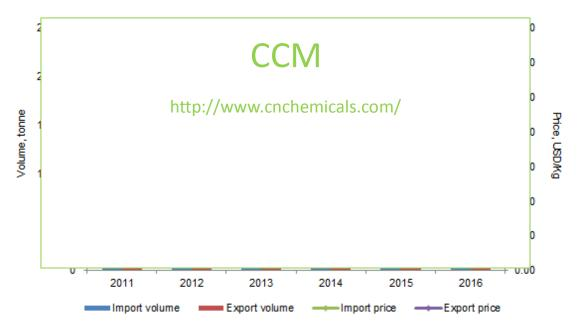
Source: CCM

- Imports and exports of China's AHF

...

Compared with export volume, AHF's import volume was smaller in China, and the price of imported AHF was far higher than that of exported AHF, because most imported AHF were high purity hydrogen fluorides which were high-end products.





Source: China Customs & CCM



Table 2.1-3 Im	ports and exports of AHF in 0	China, 2011–2016
----------------	-------------------------------	------------------

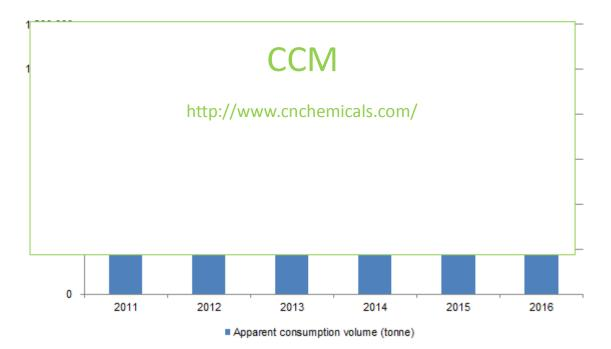
Year	Import			Export		
i eai	Volume, tonne	Value, USD	Price, USD/kg	rice, USD/kg Volume, tonne		Price, USD/kg
2011	xxx	XXX	xxx	xxx	XXX	XXX
2012	XXX	XXX	XXX	XXX	XXX	XXX
2013	xxx	XXX	xxx	xxx	XXX	XXX
2014	XXX	XXX	XXX	XXX	XXX	XXX
2015	XXX	ХХХ	XXX	XXX	ХХХ	XXX
2016	XXX	XXX	XXX	XXX	XXX	XXX

Source: China Customs & CCM

- Consumption of AHF in China

...

Figure 2.1-5 Apparent consumption of AHF in China, 2011–2016



Note: Apparent consumption=Output+Import-Export, rounded to hundred Source: China Customs & CCM



- Price of AHF in China

•••



Figure 2.1-6 Monthly ex-works price of 99.95% AHF in China, Jan. 2013–Oct. 2017

Source: CCM

•••

If you want more information, please feel free to contact us

Tel: +86-20-37616606 Fax: +86-20-37616968

Email: econtact@cnchemicals.com